



# Oregon

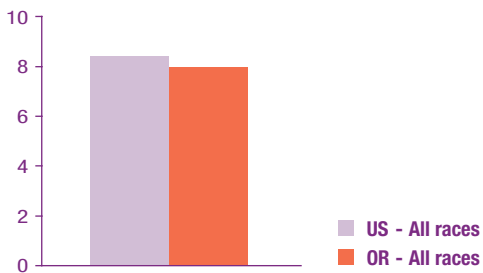
State population estimate: 3,594,586

## Incidence and Mortality

- The incidence rate was 8.0/100,000 for a score of 2.
- This is lower than the national average of 8.4/100,000.
- *The incidence rate in last year's report was 8.2/100,000 for a score of 2.*
- The mortality rate was 2.4/100,000 for a score of 1.
- This is lower than the national average of 2.5/100,000.
- *The mortality rate in last year's report was 2.7/100,000 for a score of 1.*
- Incidence and mortality rates are not available by race.

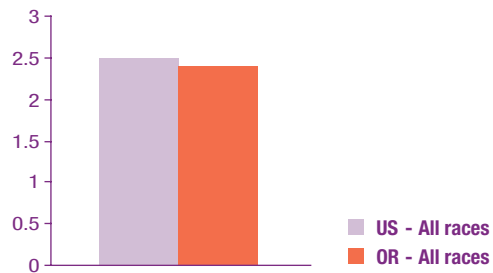
### Cervical Cancer Incidence

US and OR (# of cases per 100,000 women)



### Cervical Cancer Mortality

US and OR (# of deaths per 100,000 women)

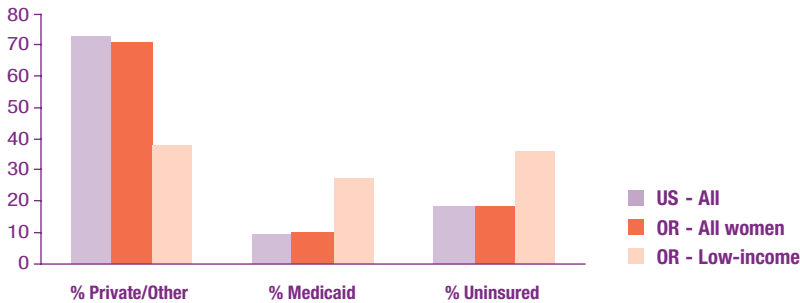


## Healthcare Access and Utilization

- The cervical cancer screening rate was 83.5% for a score of 1.
- This is lower than the national average of 85.9%.
- *The screening rate in last year's report was 81.3% for a score of 0.*
- In this state, Medicaid offers unrestricted coverage of HPV testing, for a score of 2.
- In this state, 18% of women are uninsured for a score of 1.
- This is equal to the national average of 18%.
- *The rate of uninsured in last year's report was 16% for a score of 1.*

## Health Insurance Coverage of Women

US and OR (ages 18-64)



## Policy Initiatives and Infrastructure

- **Coverage mandates for cervical cancer screening**
  - There are no new coverage or screening mandates for a cumulative score of 1.
- **Task force/commissions for cervical cancer prevention**
  - SB 689, introduced February 17, 2005, creates Oregon Cervical Cancer Elimination Task Force; sunsets on date of convening of next regular biennial legislative session; declares emergency, effective on passage. Cumulative score of 1.
- **Miscellaneous support of cervical cancer prevention**
  - There is no miscellaneous cervical cancer prevention legislation for a cumulative score of 0.

## Statewide Cervical Cancer Prevention Resources

Breast and Cervical Cancer Program  
 Chronic Disease and Health Promotion  
 Oregon Department of Human Services

800 Northeast Oregon Street, Suite 730  
 Portland, OR 97232-2162  
 (503) 731-4273  
 (800) 422-6012  
 Fax: (503) 731-4082

Score	
<b>2006:</b>	<b>Good</b>
	9 out of 16 points (56%)
<b>2005:</b>	<b>Fair</b>
	7 out of 16 points (44%)
See Appendix B to compare Oregon to other states.	